An allrounder for wood work.

Our multifunction bridges WALLTEQ M-120 WALLTEQ M-300/320 WALLTEQ M-340/380

HE WEINMANN

YOUR SOLUTION





WALLTEQ multifunction bridges — Fast, precise and versatile

precision.

YOUR SOLUTION

MORE: HOMAG.COM/WEINMANN

CONTENTS

These CNC-controlled machines allow you to carry out all work on the sheathing of wooden frame elements in a fully automatic process - including, for example, fixing, formatting and production of all openings. Regardless of whether you are working with wall, roof, ceiling or gable elements, these machines can be used in all areas. Both small and large quantities can be produced efficiently and with high

- Base equipment and options
- WALLTEQ M-120 and options
- WALLTEQ M-300/320 and options
- WALLTEQ M-340
- WALLTEQ M-340 Options
- WALLTEQ M-380
- WALLTEQ M-380 Options
- WALLTEQ M-380 Special areas of application
- Machine layout and technical data
- Configuration options

Software

tapio

Service

Flexibility in wood frame construction

The multifunction bridges are versatile and can be expanded on an individual basis. Depending on the performance and product range required, different versions are available to suit your requirements.



Multifunctional

- Process a wide variety of materials without setup times
- Equipped for the future: The modular design makes it possible to adapt to changing market requirements at any time
- Depending on the design, the machines can be configured according to the customer's individual needs

Proven technology

- CNC controller for fully automatic processing
- Interpolating processing
- Durable design
- Low maintenance thanks to the central lubrication system and toothed belt drive

Powerful complete package

- Optimum working ergonomics and work safety
- Fully automatic data transfer from CAD
- Increased efficiency thanks to structured production processes



	WALLTEQ M-120	WALLTEQ M-300/320	WALLTEQ M-340	WALLTEQ M-380	
	Produce small quantities profitably	Basic machine for production lines	Versatile	Individually configurable	
Fastening		Stapling, nailing, screwing			
Processing	Routing	Routing or sawing	Routing, drilling, sawing		
Labeling	_	Marking, labeling			
Tool changer	_	_	12-part	12-part	
Fastener chucks	2	1, optionally 2	1, optionally 2	Individual	

Investment in the future

This machine lets you process a wide variety of elements and materials in a fully automatic process, putting you in the optimum position for producing batch size 1 and for meeting future requirements. Even with the standard features alone, the machines in the WALLTEQ series are equipped with a range of helpful details.





Modern production technology

- Extensive processing capabilities thanks to versatile tool change technology
- CNC technology for consistently high accuracy
- Reduced maintenance effort thanks to central lubrication



The highest safety standards

- 8 Light barriers and 4 bumpers
- Protected working area, both on the assembly table and on the side of the assembly table



Individual production concepts

Your step into digitization

user interface

platform

Fully automatic data transfer from all common CAD programs for wood work
Easy to operate with intuitive powerTouch

 tapio-ready: all the processes in the value chain combined into a single digital

generation to the finished product (part of

Continuous data flow from data

the BIM process chain)

- Can be combined with different table concepts; several tables can also be approached
- Can be integrated into a production line at any time

Features to suit your needs

There are a range of options that can be integrated into any multifunction bridge allowing you to find your solution by configuring the machine specifically to your needs.



Central extraction system

- Minimize the amount of dust
- Optional: separation of different materials is possible



Modules for the power supply and switch cabinet

- Uninterrupted power supply to safeguard the control computer
- Switch cabinet heating
- Switch cabinet cooling



Piggyback suction device

- Compact, cost-effective suction unit
- Primarily suited to wood dust
- Automatic filter cleaning with the air jet system




Activation with remote control

- Start the machine from various positions
- Shorter walking distances and optimal work flow

WALLTEQ M-120 multifunction bridge — Small quantities produced profitably

The WALLTEQ M-120 is the ideal entry-level solution for CNC-controlled manufacturing in the field of home building. Elements in wood frame construction can be manufactured quickly and easily - and all of this comes at an outstanding price-performance ratio.



"We work to a high level of quality and our production is about 30 percent faster than manual production, even with the same number of employees."

Christoph Bächle, Abbundzentrum St. Johann



Fastening of sheathing



Interpolating routing processing



Option: swiveling chuck for nailing devices

Fully automatic processing with routing unit

- The manufacture of window, door and socket cut-outs
- Tracking of and compensation for thickness variations in the element with scanning routing unit
- Fully interpolating routing of free-formed pieces such as circles, arcs or gable slopes

HIGHLIGHTS:





Formatting outer edges



Option: fast data entry directly at the machine with easyRUN


Two chucks for attachment devices

- Automatic fastening of sheathings by two different staple or nailing devices
- Ensures static equilibrium by guaranteeing the correct border and attachment clearances

 Entry-level solution with extremely very low acquisition costs Flexible manufacturing of various elements for production in batch size 1 • Fast and direct data input with easyRUN in addition to fully automatic data transfer

WALLTEQ M-300/320 multifunction bridge -The basic machine for production lines

The WALLTEQ M-300/320 is the ideal machine for use in production lines. Equipped with a fastening unit and, depending on the customer's requirements, a routing or sawing unit, it can be used to perform all processing steps on wall, roof and ceiling elements. The high processing speed coupled with the ability to customize equipment makes this machine perfect for use in production lines.



"I see the restructuring and the new production technology as important course markers that will prepare my company for further growth in the next few years."

Andreas Gamper, Gamper Holzbau – Bauprojekt GmbH, Germany



Fastening of sheathing



WALLTEQ M-300: fully automatic processing with the sawing unit

• Up to 65 mm cut depth

technology



HIGHLIGHTS:

- Fully automatic data transfer
- Ideal for use in production lines
- Comprehensive safety technology

Saw protection with integrated extraction



WALLTEQ M-320: fully automatic processing with the routing unit

- Up to 90 mm depth
- Routing protection with integrated extraction technology

Optional expansions (not all options can be combined):

- Marking/labeling
- Second fastening unit
- Sliding shoe
- Batten shoe
- Nail pusher
- Swiveling chuck for nailing devices

WALLTEQ M-340 multifunction bridge — Versatile

The WALLTEQ M-340 is a true all-rounder for timber frame construction and can be expanded according to individual needs. The integrated 12-slot tool changer will provide you with the right tool for the job whenever you need it, in no time at all. As a result, setup times are reduced to a minimum and efficiency is increased.

Certifi,

K WEINM

"The level of effort involved in work preparation has increased. However, this effect is more than compensated for by the shorter production and assembly times that have become possible thanks to the increased component precision and level of prefabrication."

Daniel Hamdorf, Zimmerei Hamdorf, Fahrenkrug




WALLTEQ M-340 — Base equipment

Equipped with a 12-slot tool changer, the WALLTEQ M-340 is ideally suited to the manufacture of high quality wall, roof and ceiling elements in high quality. The fixing, sawing, routing and drilling takes place fully automatically.

WALLTEQ M-340 — Optional features

These modules allow you to configure the machine according to your requirements.



Processing soft wood fiber



12-slot tool changer

Fully automatic tool change technology

- Quick setup times: Space for up to 12 tools in the tool changer
- 18.5-kW main spindle for a high chipping rate
- Extensive processing such as sawing, routing, drilling
- Separate the sawing unit in pick-up station for cutting depths of up to 135 mm



Tool set

- Sawing up to 80 mm cut depth
- Routing up to 55 mm
- Drilling up to 180 mm

Fastening units:

- Different staple or nailing can be used, manufacturer-independent
- The highest speeds: fastening with up to 8 staples per second



Manufacturing window openings



Fastening of sheathing



Flex 5 sawing unit Sawing angles (0–60°)

Marking and labeling

positioning.


Marking of panel joints, slat positions, or

shuttering boards enables fast and easy

• 0–45°: up to 55 mm panel thickness



Increased dynamics



Sawing unit with a built-in protective cover and suction hood

HIGHLIGHTS:

- 12-slot tool changer
- Unlimited tool options
- High performance and flexibility



Sliding shoe for attachment devices Fastening to protect the material, especially suitable for soft wood fiber.





Chuck for a second fastening unit Different fastening units enable the attachment of various types of sheathing material.

Faster processing with consistently high accuracy

• A significant advantage, especially when it comes to larger elements and longer travel paths

WALLTEQ M-380 multifunction bridge — Configurable to individual requirements

With the WALLTEQ M-380, you are equipped for the future. The device carrier beams are configurable from both sides and have a maximum of 4 axis, offering space for up to 16 units and therefore affording you a wider bandwidth when processing. The WALLTEQ M-380 can be configured on an individual basis to fit your requirements to become your solution.

"The prefabrication allows us to reduce assembly times, providing us with a significant cost advantage. We were advised well, and the first plant operated smoothly right from the start."

Jean-Luc Herrmann, Wolf System, Osterhofen



WALLTEQ M-380 — An incredible range of processing options

The additional processing units that are available with the WALLTEQ M-380 ensures that you as a customer are well positioned to meet any future requirements. The large number of possibilities are ranging from sawing and routing to drilling, marking and labeling.





Fully automatic sawing



Flex 25 sawing unit



Processing gypsum plasterboard



Formatting the roof battens



Batten shoe Automatic batten positioning and fastening.

Nail pusher Using the nail impression unit also significantly increases the quality of fastening. One common area of application

Speed: 1.25 sec/nail



Screws

Fastening with screws suited for gypsum plasterboard or assembly panels. Only approx. 2.5 seconds are required per screw.



Swiveling units for nailing devices


- Swiveling unit for meeting the correct edge clearances, for example in the case of narrow studs or 2" x 4" construction method
- Horizontal swiveling to correctly attach soft wood fiber panels

Extensive processing options:

- 18.5-kW spindle for 12-slot tool changer
- Sawing, routing, drilling, marking, labeling
- Other sawing units: Flex 5, Flex 25
- A wide range of materials:
- Soft wood fiber
- Gypsum plasterboard
- SIP
- Solid wood and CLT
- Facade panels
- And much more

HIGHLIGHTS:

- 12-slot tool changer
- Unlimited tool options
- High performance and flexibility





WALLTEQ M-380 — More options for fastening

There are also a wide variety of expansion options for fastening. In addition to staples and nails, for example, you can also use



is the fastening of gypsum plasterboard.



Parallel attachment

The sheathing is secured in parallel with two identical fastening units. Up to 40% higher performance can be achieved.



Fastening shuttering boards

The attachment devices also allow you to automatically fasten panels for eaves shuttering.

HIGHLIGHTS:

- Staples, nails, screws, nail impressions
- Additional units for fastening to protect materials
- Automatic slat positioning and fastening

WALLTEQ M-380 — Special areas of application

The WALLTEQ M-380 demonstrates its multi-functionality capabilities in a host of other areas. The insertion of loose insulation material, pre-cutting of panels and gluing are just a few examples.



Fully automatic blow-in process for loose insulation material

- Quality assurance thanks to seamless documentation and verifiable fill quantities
- Optimal and uniform density distribution of the insulation per compartment
- Work processes become more pleasant since the volume of dust is significantly reduced
- Significant material savings, since there is no material waste
- High level of efficiency thanks to rapid and uniform insertion of the insulation



Fully automatic plate layout with nesting function using the relevant additional software

- Material savings and optimization of waste
- Manufacturing free contours without bars
- Also suitable for facade panels and other large-format panels such as CLT, sandwich or non-wood-elements
- Rapid and consistent data transfer: Nesting software automatically processes the WuP files generated by CAD/CAM programs and converts them into machine-readable MPR files



Frame work production

- Precise creation of the frame work by NC-controlled stops on the insert table and frame work unit on the WALLTEQ
- Freely definable nail patterns for different stud types thanks to NC axis's for nailing devices





Gluing Using a multi-nozzle system means that individual components and surfaces can

be glued quickly.



Panel positioner

The vacuum suction lifter mounted on the WALLTEQ automatically positions the panel materials on the element.

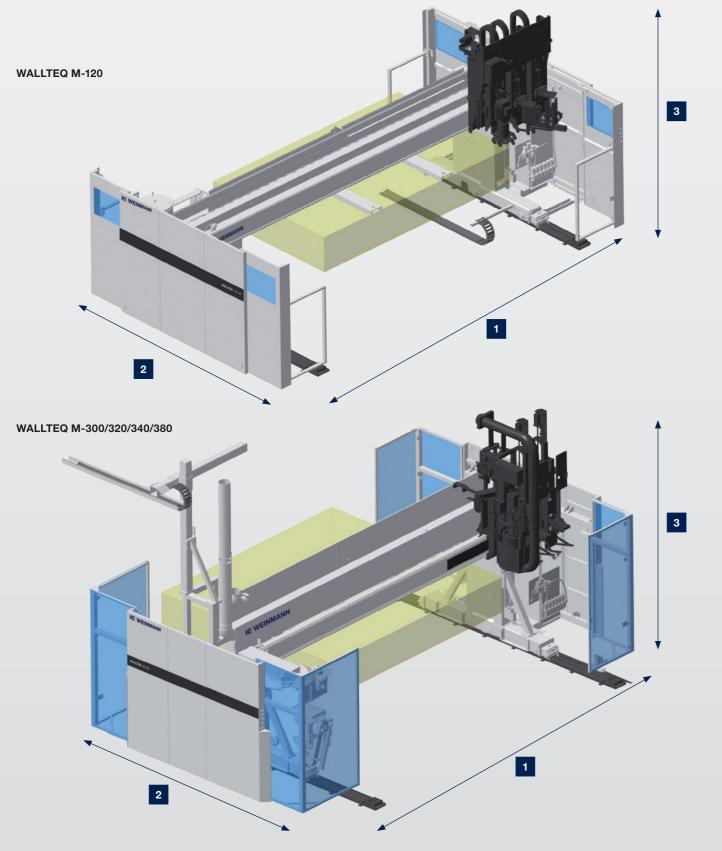


Batten positioner

- Fully automatic fitting, positioning and fastening of the battens on the element
- Battens and shuttering boards with a size of min. 24 x 48 mm and max. 60 x 150 mm
- The capacity of the piggyback slat magazine is sufficient for a complete tier (12 m) of beam shuttering or exposed shuttering
- The batten magazine is filled manually or automatically

State-of-the-art technology for your production

Since it can be combined with individual table concepts and a travel path of up to 50 m, the WALLTEQ is even able to process the largest element dimensions, which means that you will also benefit from a high level of durability and availability. High safety standards are guaranteed by light barriers and motion detectors.



MACHINE DIMENSIONS	WALLTEQ M-120	WALLTEQ M-300/320	WALLTEQ M-340	WALLTEQ M-380
1 Width (mm)	6,025	6,370	6,370	6,860/6,330
² Length (mm)	3,655	3,700	3,700	3,330/3,850
³ Height (mm)	2,820	3,450	3,450	3,450
Weight (tons)	2.9	4.0	4.0	5.0

PRODUCT DIMENSIONS	WALLTEQ M-120	WALLTEQ M-300/320	WALLTEQ M-340	WALLTEQ M-380	
Width (mm)	3,600	3,200	3,200	3,200/4,200	
Length (mm)	Customer-specific up to 50,000				
Height (mm)	500				

TECHNICAL DATA	WALLTEQ M-120	WALLTEQ M-300/320	WALLTEQ M-340	WALLTEQ M-380
Processing depth (mm)	Up to 60 depending on the material	Sawing up to 64 Routing up to 90	Up to 200 deper	nding on the tool
Piggyback suction device performance (m ³ /h)	720		1,850	
Central extraction system performance [m ³ /h]	1,440		2,200	
Electrical connection value (kW)	1	8	20-30	20-40
Compressed air connection value (NI/min)		1,5	500	
Pneumatic pressure (bar)		8	3	

Configuration options

The choice is yours. The available options provide you with a wide range of possibilities to adapt your multifunction bridge according to the requirements of your production. In the table you will find an overview of the options that are possible in the respective machine types.

	WALLTEQ M-120	WALLTEQ M-300/320	WALLTEQ M-340	WALLTEQ M-380
Extraction concepts				
Piggyback	~	~	~	✓
Central extraction system	~	~	~	~
Energy chain				
On the floor	~	~	~	~
On consoles at a height of 4-4.5 m	~	~	~	~
Embedded in the floor shaft		~	~	~
Handling				
Remote control		~	~	~
Piggyback feed adjustment		~	~	~
Machine				
Bridge expansion				~
Travel path extension	~	~	~	~
Increased accuracy		~	~	~
Increased dynamics		~	~	~
Cooling unit	~	~	~	~
Switch cabinet heating	~	~	~	~
Units				
Additional units beam				~
Gluing unit				~
Blowing plate construction/preparation				~
Panel positioner				~
Automatic batten positioner				~
Semi-automatic batten positioner		~	~	~
Frame work unit				~
Pickup station			~	~
Label printer		~	~	~



	WALLTEQ M-120	WALLTEQ M-300/320	WALLTEQ M-340	WALLTEQ M-380
Fastening units				
Second fastening unit	~	~	~	~
Parallel attachment				~
Sliding shoe for soft wood fibers		~	~	~
Nail pusher		~	~	~
Swiveling nailer in the X direction				~
Swiveling nailer in the Y direction	~	~	~	~
Automatic height adjustment of the fastening units		~	~	*
Screw unit				~
Processing units — tool changer				
Spindle drive up to 18.5 kW			~	~
Spindle drive up to 26 kW				~
Sawing up to 80 mm			~	~
Sawing up to 105 mm			~	~
Sawing up to 135 mm (pick-up station)			~	~
Drilling (tool-dependent)			~	~
Routing (tool-dependent)			~	~
Flex 5 sawing unit up to 55 mm			~	~
Flex 5 sawing unit preparation			~	~
Marking ballpoint pen		~	~	~
Marking inkjet			~	~
Labeling inkjet			~	~
Processing units — single units				
Sawing up to 65 mm (1.5 kW)		~	~	~
Flex25 sawing up to 200 mm (20 kW)				~
Routing up to 60 mm (5.5 kW)	~			
Routing up to 90 mm (6 kW)		~		~
Drilling up to 100 mm (4.4 kW)				~

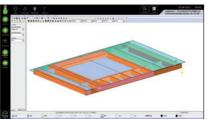
Software — The foundation for efficient production

Software is becoming an increasingly important factor in the use of machines. To enable shorter routes and realise customer requirements to the best possible extent, we develop the work preparation software and machine software completely in-house. Take advantage of our range of software modules that are perfectly tailored to your machine.



The advantages at a glance

- One software package for multiple machines
- Uniform operation of each **WEINMANN** machine
- Exceptionally user-friendly
- Easy to understand programs with a simple structure
- Software in your local language
- Complete solutions for the integration of the machine into the manufacturing process
- Coordinated modules
- Modern software architecture
- Free software updates



wupWorks 3

The wupWorks 3 software automatically converts WUP files created in a CAD program into CNC programs.

The corresponding data is displayed graphically as a 3D model. Fully automatic optimization cycles ensure the best results. The software also selects the correct tools automatically.

wupWorks work preparation

- wupWorks work preparation allows you to optimize your production orders while you are still in the office. With the time simulation feature, you can determine the processing time and thus optimize your quotation, as well as data control and optimization. The software can generate unprocessed timber lists and automatically match tooling between the machine and the office.
- Less machine downtime thanks to elimination of data record optimization
- Shortening of machine throughput times

· · · ·	N I K	Arrest Data Sarah			1111	-4
				ŧ.		1
						1
-						
1.00		1.00000000	-			_
		3	- 22			
2.3		-				
100			要主			

wupEditor Basic

In wupEditor, you can read a WUP or BTL file generated in a CAD program, convert it into a drawing and then edit this drawing. In addition, you can use macros to quickly and easily create or complete components and transfer components straight into wupWorks - without using a CAD system.

- Simple data checking
- Fast adjustment and expansion
- Easily create complete components using macro functions
- Create your own macro functions
- Minimal downtime during production; adjust the component directly at the machine
- Graphical 3D display



wupClient

The wupClient production line control unit enables communication between individual machines and a production system. The entire flow of data from CAD up to execution by the relevant machine is displayed. The production line control unit (wupServer or external control systems) used in combination with the wupClient installed on the machine provides central control of the production flow. The machines receive the right information at the right time, the elements are produced in the desired order and the outlay for logistics is reduced.

Tool database

The software is used to maintain all tool data, including dimensions, collision dimensions and permitted speeds. A graphical user interface supports the user during data entry, allowing the machine software to select the right tools for the task at hand.



woodScout

The woodScout diagnostic system displays warnings and errors for diagnostic purposes. The program enables systematic troubleshooting, which increases machine availability.

You can also add your own comments to the expert information displayed. The integrated machine documentation automatically opens at the correct location for the fault description in question. The program provides information in a simple and user-friendly way, enabling you to resolve faults quickly and independently.

- Displays faults and warnings
- Quick and easy diagnosis and troubleshooting
- Reduces machine downtime



MMR Basic, Professional & Office

The MMR software module (Machine Monitoring & Reporting) records all production and machine data. The software logs a wide range of important data, including the number of workpieces produced and the run time of the machine. The usage-dependent maintenance instructions ensure that the right maintenance is carried out at the right time.

- Manual justification option when machine is in standby mode
- Display of maintenance information for the necessary service work
- Evaluation of key figures as daily and shift values
- Graphic evaluation of the machine statuses
- Fault analysis of error messages on the machine
- Option to connect to MMR Office to analyze data centrally in the office

Design meets digital Can be connected to tapio.

Use the power of cloud-based technologies. Apps for your solution, e.g. DataSave, ServiceBoard, MachineBoard

DataSave

- protects machine and configuration know-how
- faster service in case of breakdown
- saves time to relaunch production
- saves service costs
- automatic backups of several machines

ServiceBoard

- exchange of 3D models, construction plans or pictures
- video diagnosis
- create and send service cases to service partners
- access online parts shop of service partners

MachineBoard

- push notifications
- machine details and status in real time
- lists with errors, warnings, maintenances and actions
- display of the remaining time until the next intervention of the machine operator

Just have a try:

Free use of the MachineBoard app! Just register under tapio and "connect" the machine www.tapio.one. The complimentary usage is limited in time. Due to fast pace of the IT-landscape, the compatibility to the tapio platform is warranted for five years.









HOMAG LifeCycleService

The sale of our machines comes with all-in optimum service backup and individual advice. We support you with service innovations and products which are especially tailored to your requirements. With short response times and fast customer solutions we guarantee consistently high availability and economical production – over the entire life cycle of your machine.



HOMAG Finance – precisely the right financing

- We offer you tailored financing proposals for your machinery or plants. Our financial advice goes hand in hand with our expertise relating to technical questions. Your personal contact will take care of the whole process
- The benefit for you: The ability to invest without delay in new technologies and remain financially flexible.



production

- The trainings perfectly suit to your requirements. Through this your machine operators can operate and maintain the WEINMANN machines optimally.
- The trainings also include customerspecific training documents with practice-proven exercises
- Telephone support and consultancy through software support
 Subsequent networking of your machinery with intelligent software solutions ranging from construction to



Remote service

- Hotline support via remote diagnosis regarding control, mechanics and process technology. Thus the on-site service can be reduced by more than 90%!
- ServiceBoard reduce the costs through fast help in case of troubles by mobile live video diagnosis, online service message and the online spare parts shop eParts



Spare part service

- Identify, request and order spare parts around the clock via www.eParts.de
- Local availability of parts offered by our sales and service companies as well as sales and service partners all over the world
- Reduction of downtimes through defined spare parts and wear parts kits



Modernization

- Keep your machinery up-to-date and increase your productivity as well as your product quality. This is how you can meet tomorrow's requirements today!
- We support you with upgrades, modernization as well as individual consultancy and developments





Software ur • Telephon



less on-site-services through successful remote diagnosis



>150,000

machines, all electronically documented in 28 different languages - in eParts.





Field service

- Increased machine availability and product quality by certified service staff
- Regular checks through maintenance/ inspection guarantee the highest quality of your products
- We offer you the highest availability of technicians in order to reduce downtimes in case of unpredictable troubles

WEINMANN Holzbausystemtechnik GmbH

info@weinmann-partner.de www.homag.com/weinmann



YOUR SOLUTION